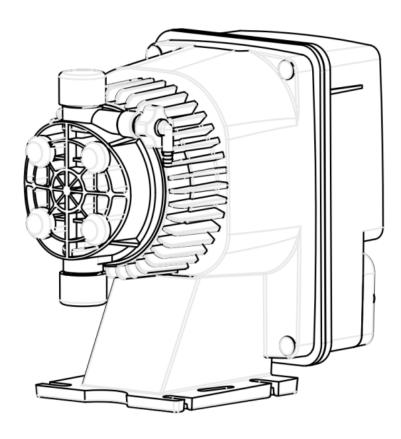
TEKBA EMC SERIES – Solenoid Dosing Pump





TECHNICAL CHARACTERISTICS

Flow rates: from 2.5 to 110 l/h
Max back pressure: up to 20 bar

Power supply:

100÷240 Vac - 50/60 Hz

 Stroke rate: from 120 to 300 strokes/minute

Pump head: PVDFDiaphragm: PTFE

 External Enclosure: PP reinforced with fiber glass
 protection degree IP65

Manually priming valve

• Stroke length manually adjustable

Seko Tekba EMC Series is a digital dosing pump with constant flow rate, which is manually adjustable by a keyboard (frequency) and a knob (stroke length) mounted on the rear panel, and proportional flow rate to an external digital input signal (water meter).

With only 4 sizes that pump can cover a wide range of performances, having a flow rate range from 2.5 to 110 l/h and a back pressure from 0.1 to 20 bar. The power supply is 100÷240 Vac – 50/60 Hz therefore the same pump can operate with different supply voltage.

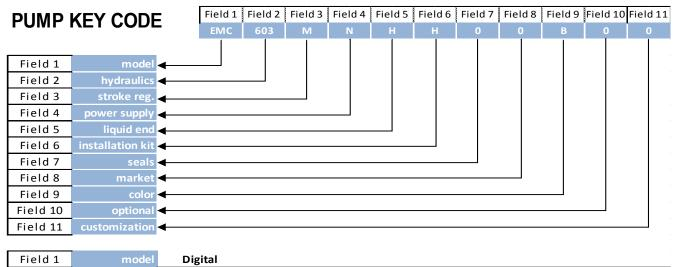
The standard pump head is in PVDF, therefore high chemical compatibility with several liquids end.

All Tekba series are equipped with a manually priming pump for the start up.

The pump is furnished with a complete standard installation kit, which includes: PVDF foot filter and injection valve, PVC suction tube, PE delivery tube

TEKBA EMC SERIES – Solenoid Dosing Pump





EMC Digital constant dosing with manual adjustment, and proportional dosing to a digital input signal (water meter). Prepared for level probe.

Field 2	hydraulics	bar	l/h	stroke/1'	ml/stroke	tubing Ø	consumption
	600	20	2,5	120	0,35	in 4/6 - out 4/7	19 W
603		12	4	160	0,42	in - out 4/6	22 W
	800	16	7	300	0,39	in - out 4/6	33 W
	803	5	20	300	1,11	in - out 8/12	37 W

Field 3	str. length reg.				
	М	standard			mechanical
Field 4	power supply				
	N	100÷240 Vac			
Field 5	liquid end	Body	Connections	Balls	Diaphragm
	н	PVDF	PVDF	Ceramic	PTFE
			8 8		8
Field 6	installation kit				
	н	PVDF			
Field 7	seals				
		FPM			
	1	EPDM			
Field 8	market				
		standard			
Field 9	colour			electronic	hydraulic
•	В	standard		RAL5010	RAL7004
Field 10	optional				
		standard			
	J				
Field 11	customization				
		standard			

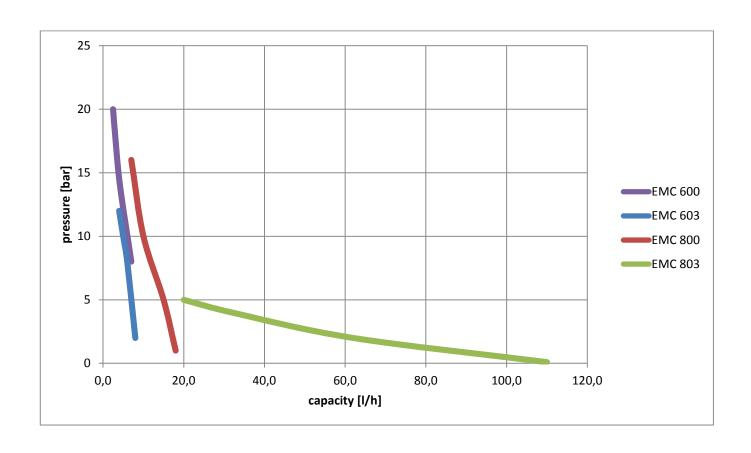
TEKBA EMC SERIES – Solenoid Dosing Pump



HYDRAULIC CHARACTERISTICS

Pump Model	Pressure [bar]	Flow Rate [l/h]	Frequency max [stroke/min]	capacity [mi			Power supply	Consumption [W]	
				[cc/stroke]	Suction	Discharge		Min	Max
	20	2,5	120	0,35	4/6	4/7	100÷240 Vac		
EMC 600	18	3,0		0,42				14,0	19,0
EIVIC 600	14	4,2		0,58					
	8	7,0		0,97					
	12	4,0	160	0,42	4/6	4/6	100÷240 Vac		
EMC 603	10	5,0		0,52				17,0	22,0
EIVIC 603	8	6,0		0,63					
	2	8,0		0,83					
	16	7,0	300	0,39	4/6	4/6	100÷240 Vac	22,0	33,0
EMC 800	10	10,0		0,56					
EIVIC 000	5	15,0		0,83					
	1	18,0		1					
	5	20,0	300	1,11	8/12	8/12	100÷240 Vac	29,0	37,0
EMC 803	4	32,0		1,78					
EIVIC OUS	2	62,0		3,44					
	0,1	110,0		6,11					

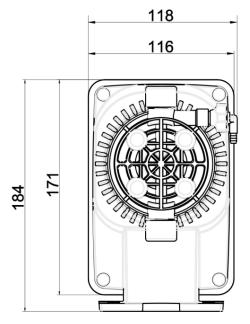
^{*}Minimum consumption at 0 bar of back pressure (Patented)

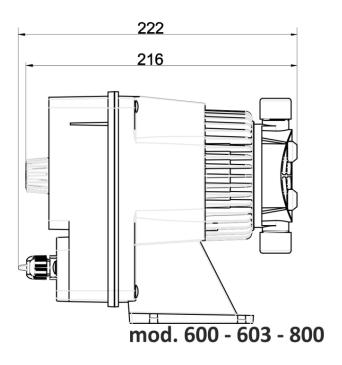


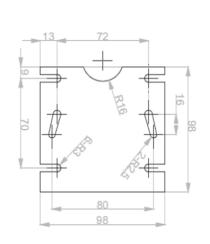
TEKBA EMC SERIES – Solenoid Dosing Pump

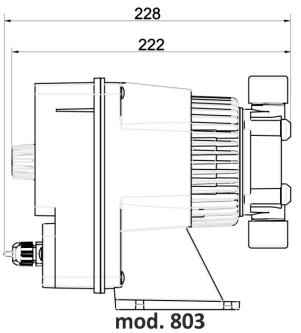


DIMENSIONS









INSTALLATION KIT

PVDF

2 / (1101(1(1)	
PVDF foot filter	•
PVDF injection valve	•
PVC suction tube (4 m)	•
PE delivery tube (2 m)	•